

Better Lighting Solution For Area

Thanks to a robust aluminum housing with safety tempered glass cove, high quailty led and driver, our SMD OPTIC G3 LED Floodlight delivers high lumen efficacy up to 150 LPW and long lifetime. Asymmetric optical distribution improves light effect

This product is an ideal solution for most outdoor applications such as wall mounted around building facades, gardens, paths near to buildings, garages, entrance ways and drives.

SMD OPTIC G3

NEW DESIGN

With visor, low spill light
With metal mesh, IK10
Asymmetric optics
High brightness up to 170lm/w







Tempered Glass
PMMA lens
Die-cast aluminum





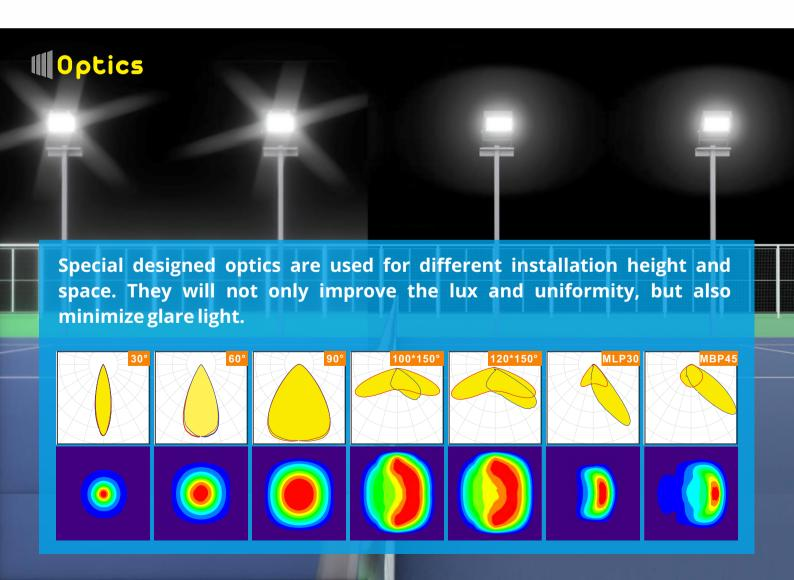
150-170LM/W





Visor

Asymmetric polarized optics and visor work together to minimize glare, back light, and spill light.









Features

Housing: Die Cast Aluminum Thermal Conductivity: 96 W/m·K

Led: Cree 3030 CRI: Ra>70/80 SDCM: <6

Power Factor: >0.95

THD: <15

Driver: MEANWELL/OSRAM Driver Efficiency: >93%

Protection: OTP, OCP, OVP, SCP

Surge Protection: 6KV Waterproof: IP66

Impact Test: IK08&IK10

Electrical: 100-277V, 50/60Hz
Operating Temperature: -40~50 °C

TM21: L90B10>100,000H

Lifetime: 50,000H

















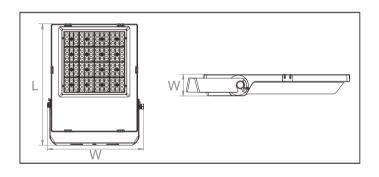








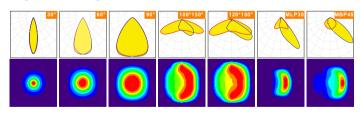




Functions

ZigBee · DMX · DALI · 0/1~10V

Optical options:











Model	Watt	Voltage	Lumen	CRI	IP	Dimension	
G3-100SE1H-CM	100W	100~277V	15000LM	>70	IP66	292*246*53	_
G3-150SE1H-CM	150W	100~277V	22500LM	>70	IP66	336*264*53	
G3-200SE1H-CM	200W	100~277V	34000LM	>70	IP66	407*328*53	
G3-240SE1H-CM	240W	100~277V	40800LM	>70	IP66	407*328*53	
G3-300SE1H-CM	300W	100~277V	51000LM	>70	IP66	496*411*65	
G3-400SE1H-CM	400W	100~277V	68000LM	>70	IP66	496*411*65	